

Sample Lesson #3



<u>h</u>en




2.







3.




2

3

Ц

- 1. Circle the picture that begins with the same sound as the first one.
- 2. Look at the first picture. Circle the picture that comes next.
- 3. Say the word *rocket*. Clap the number of beats or syllables. Circle the number of syllables.



- 4. Circle the picture that shows the opposite of the first one.
- 5. Connect the dots from A–Z. Color the picture.